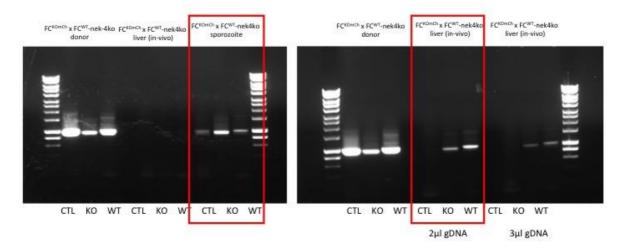
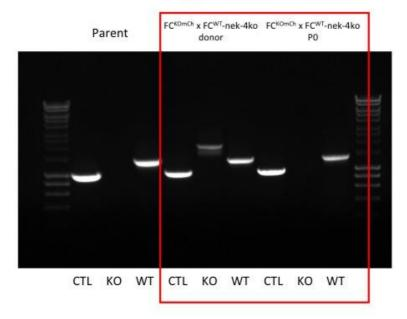
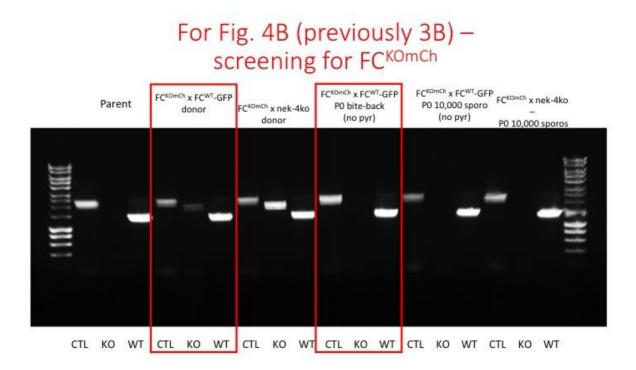
#### Raw PCRs

# For Fig. 1f panel 2 and 3 - screening for $FC^{KOmCh}$ with nested PCR

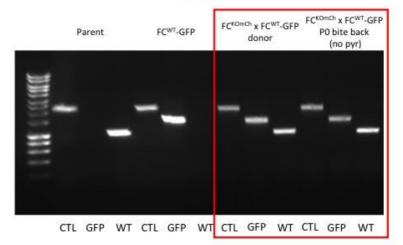


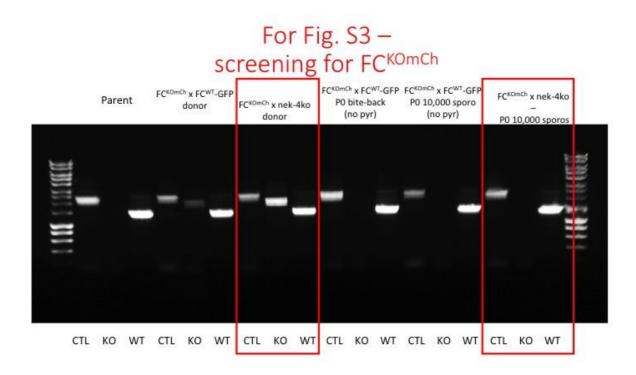
# For Fig. 1f panel 1 and 4 – screening for FC<sup>KOmCh</sup>





# For Fig. 4B (previously 3B) – screening for FC<sup>WT</sup>-GFP





### For Fig. S3 – screening for nek4ko

